## Delivering Business Value through Data Governance

**Nadeem Siddique Solution Strategist** 



• • • • •

Quest State of Data Governance Research

# Data governance investments deliver added value to organizations



Organizations investing in data governance are realizing added value, starting with progress towards increasing data quality and trust.



Data Governance and Intelligence is a \$20+ Billion (USD) market and will grow at 13.6% between 2022-2026



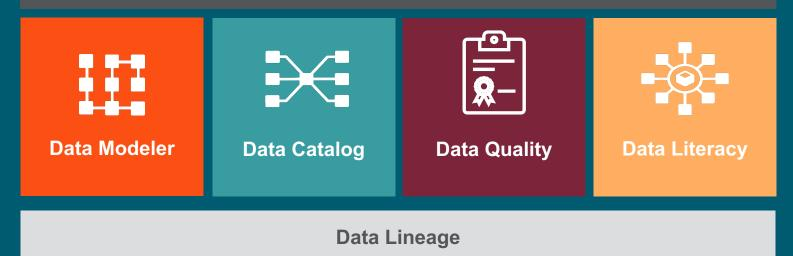






# Today's erwin portfolio

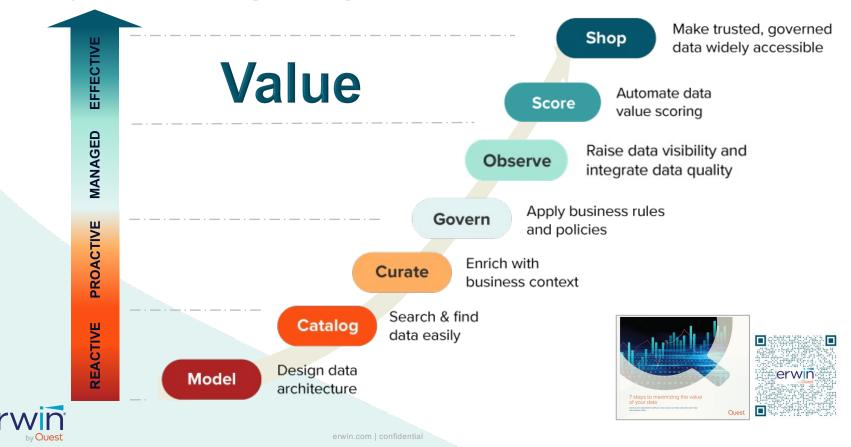
**Data Marketplace** 





## 7 steps to maximize data value

with erwin® by Quest® data modeling and intelligence



## How does erwin Data Intelligence speed data governance ROI?

# Quickly Stand Up a Governance Initiative

Fit to <u>your</u> governance framework Out-of-the-box glossaries, templates Capabilities to speed onboarding Services expertise when needed

## Automation for Full Landscape Visibility

Automated metadata harvesting Automated data mapping Data lineage for IT and business Sensitive data identification Integrated data quality



## Efficient Data Stewardship

Business glossary management Al for asset discovery/classification Data governance workflows Dashboarding of stewardship progress Mind maps/knowledge graphs Al Model Governance

## **Engage the Business**

Consumer-friendly data marketplace Easy discovery of assets with guardrails Visuals to understand data & relationships Crowdsources data knowledge Sensitive data visibility for compliance/risk Data quality visibility



# **Getting in front of AI governance**

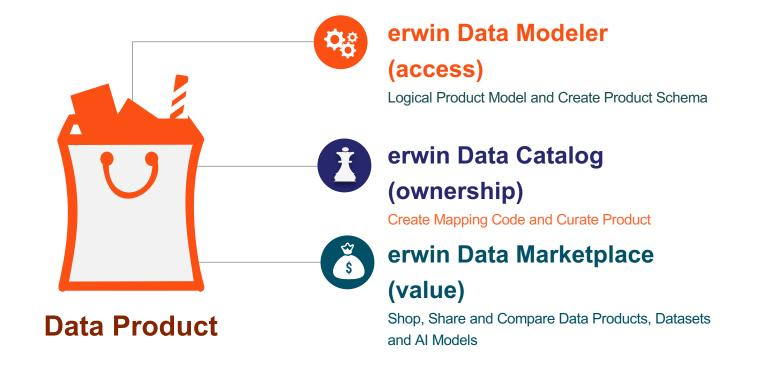
Now is the time... Set the foundation for transparent and responsible AI and become audit-ready.

And leverage integrated data quality capabilities to monitor and quickly address Al-centric data drift.



ta Value pre 文	Workflow Status No Status	Rating	*	Rich Media Library 0	8	Governance		
Asset Information						Governance Responsit	bilities	
inition						fodel Owner		
lyzes banking data to identify p	atterns and anomalies that ma	y indicate fraudulent activit	ty			Monique Devine		
cription								
erns and anomalies that may i patterns of fraud as they emer d, such as clustering and anom	on in banking is a machine lean indicate fraudulient activity. The rge. The AI model uses a combi raly detection. The output of th investigation. The goal of the AI	model is trained on historic nation of supervised and un model is a risk score, which	al data, which supervised le h is used by th	h enables it to learn a arning techniques to he bank to flag poten!	nd adapt to identify tially on, while	Classification Restricted Restricted Models		
Additional Properties						Audit History		
Business Purpose The goal of the AI model is to improve the accuracy and speed of fraud detection, while reducing false positives and minimizing the impact on legitimate transactions.					the impact	Created By Administrator - Defau	Created Date 19-05-2023 09:58	8:33
fodel Type ar Regression						Last Modified By Administrator - Defau	Modified Date 19-05-2023 13:32	:42
roduction								

# **Accelerating data products delivery**





# Tackling Data Governance with erwin Data Intelligence Software Demo



# **Thank You**

## Nadeem Siddique

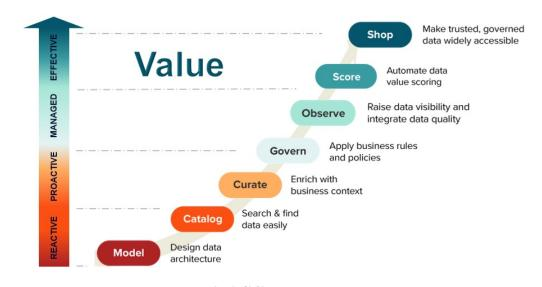
## erwin by Quest

nadeem.siddique@quest.com

Visit us at www.erwin.com



# Accelerate data governance from model to marketplace with erwin by Quest





erwin.com | confidential

# Appendix





# erwin Data Intelligence by Quest

Combines data catalog, data quality, data literacy and data marketplace capabilities to support IT and business needs, deliver data governance and enable data consumers across the business.

### erwin Data Intelligence

#### erwin Data Catalog

- Metadata ingestion & curation
- Auto-documented mapping
- Data lineage
- Impact analysis
- Integrated data quality
- and more

## erwin Data Quality

- Automated data profiling
- Data quality scoring
- Data observability & alerting
- Data remediation
- Data quality visibility for all
- and more

#### erwin Data Literacy

- Glossary management
- Policy management
- Governance workflows
- AIMatch & stewardship
- Interactive mind maps
- and more

### erwin Data Marketplace

- Shop, share, compare data
- Automated value scoring
- Al model governance
- Social collaboration
- and more

#### **Standard Data Connectors**

AUTOMATION

### **Smart Data Connectors**



## How can erwin help with data security and regulatory compliance?

- **Detailed data lineage** to trace the flow of impacted data throughout the organization
- Sensitive data identification alerting elements to protect and potential data access considerations
- Al-assisted sensitive data classification
   to speed data stewardship
- Integrated policy guidance through mind maps and consumer-like asset discovery
- Auditing and compliance reporting to ease compliance response
- **Data quality** to ensure data integrity and identify behavioral risks
- Impact analysis to visualize the impact of change to your data landscape

